Architectural Window Handle



Features

- Modern contemporary design Suited to the Architectural range of door and window furniture
- Solid die cast construction Heavyweight handle with sturdy feel
- · Heavy duty sprung latching wedge Positive click on closing
- Long handle Greater leverage and easy to operate without catching a hand on the window
- Ergonomically designed flush button Button becomes an integral part of the handle design
- · Patented cover caps with colour coordinated finish Perfectly matching components, even down to the smallest details
- Key clicks into place when inserted Won't fall out of the lock, even when pivoting the lever
- Slotted spindle (40mm version only) Allows cropping to 5mm increments
- Supplied with screw and spindle pack Everything needed for installation included



Hardex Chrome



Hardex Satin





Hardex



Hardex



Black



Hardex Graphite



Hardex Pewter



Anthracite Grey











CASENENT WINDOWS

Architectural Window Handle

Ordering Details		
Product		
Architectural Inline Locking Window Handle		
Finish	Part No.	
	40mm Spindle	
Hardex Chrome	WHAARHC40IL	
Hardex Gold	WHAARHG40IL	
Hardex Graphite	WHAARGR40IL	
Hardex Bronze	WHAARHB40IL	
Hardex Pewter	WHAARPT40IL	
Hardex Satin	WHAARHS40IL	
White	WHAARWH40IL	
Black	WHAARBL40IL	
Anthracite Grey	WHAARAG40IL	
For details of other spindle lengths available, please contact the sales office		

Technical Information	
Corrosion resistance Meets the requirements of BS EN 1670:2007 Grade 5 (480 hours)	
Operation Tested to 25,000 cycles	
Material Specification	
Handle:	High quality Zinc for all finishes
Coatings:	Hardex Chrome, Hardex Graphite, Hardex Gold, Hardex Bronze, Hardex Pewter, Hardex Satin, White, Black and Anthracite Grey

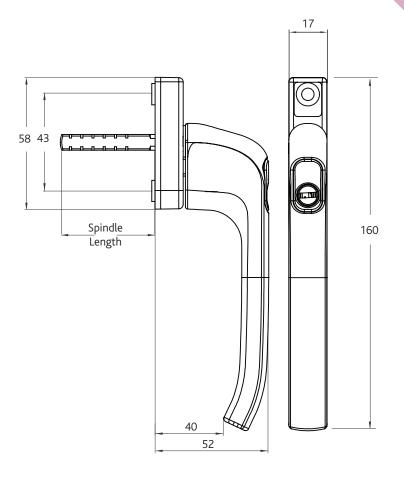
Maintenance

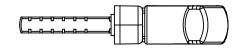
For continued protection of the quality finish and appearance, Fab&Fix advise routine cleaning of all our external hardware. Moving parts should also be lightly lubricated at least twice a year. This procedure is particularly essential if products are used within a 25-mile radius of coastal areas or close proximity to building sites or large industrial areas, where more frequent cleaning may be required to prevent the accumulation of corrosive contaminants.

Packaging

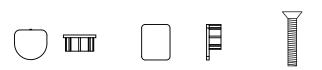
Handles

Individually bagged with screws and care instructions. 40 handles in an outer box.





Screws x 2



Cover Caps

All dimensions are in mm and are nominal. Fab&Fix reserves the right to change specification without notice It is the responsibility of the window manufacturer to ensure that the finished product meets any required safety and performance specification.